

Rhino Rails quotes @rhinorails.com

# **POST PROTECTOR** SHALLOW PROFILE

Rhino Rails Post Protectors are designed as an economical way to protect racking from manually transferred materials. Installation is easy and can be used in many rack protecting applications. Handle-It® yellow powder-coated paint makes the post protector easily seen.

#### **Features and Benefits**

- Rhino Rails Post Protectors help prevent damage to rack uprights, shelving uprights, partitions, and many other factory and warehouse structures.
- These heavy steel protectors provide a low cost method of reducing damage to expensive equipment and protecting personnel from falling rack structures hit by moving machinery.
- Rhino Rails Post Protectors wrap around the 3" vertical member to be protected, closely fitting- yet protectingthe upright from damage from collisions with forklifts or other moving vehicles.
- These heavy duty 1/4" thick steel protectors are easily mounted by securing to the concrete floor using two 1/2" diameter wedge anchors (supplied as optional purchase).
- A variety of standard heights are available with custom heights available on special order.
- Rhino Rails Post Protectors are painted in safety yellow with a hard glossy finish for a durable and attractive appearance.



### **Guarantee and Warranty**

Personal and professional customer service is offered on all Rhino Rails Post Protectors. Our Post Protection carries a one-year limited warranty on all materials and workmanship.

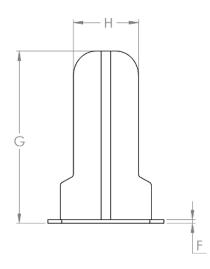


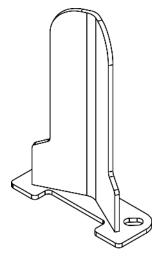
866-874-3385 specs.rhinorails.com

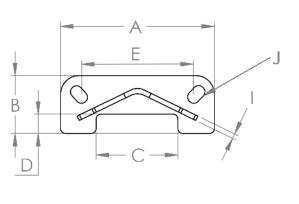


Rhino Rails quotes @rhinorails.com

## SHALLOW PROFILE POST PROTECTOR DIMENSIONS







	A	В	C	D	E	F	G	H	I	J
Part	Overall Width	Overall Length	Inside Width	Inside Length	Hole To Hole Width	Base Plate Thickness	Overall Height	Guard Width	Guard Thickness	Anchor Slot
P12-SP	8"	3"	4.5"	1"	6.25"	1/4"	12"	4.5"	1/4"	5/8" x 1"
P18-SP	8"	3"	4.5"	1"	6.25"	1/4"	18"	4.5"	1/4"	5/8" x 1"
P24-SP	8"	3"	4.5"	1"	6.25"	1/4"	24"	4.5"	1/4"	5/8" x 1"

## **Post Protector Selection Guide**

### **Protection Equipment Specification**

In order to select the correct size:

- Measure across foot plate of rack application.
- Select desired height (refer to column G).
- Do columns need to be offset on the base plate or is the column to be placed in the corner of the base plate? (Tight space conditions govern this decision.)

Custom protection is our specialty. If your requirements are not listed in the above specifications, please contact us. Our design team will develop a quick and economical solution to your protection needs.

